

## Toy Chest 2022

One Orange is a commitment by Orange County, Carrboro, Chapel Hill, and Hillsborough leaders and staff to create a community where race no longer predicts life outcomes.

The goal was to create a plan to guide our work. Last year, we came to the Toy Chest event to ask the community for help with identifying priorities for the plan. The priorities surveyed in 2021 are documented.

In December 2022, the One Orange team, returned and shared data around the priorities. We also asked the attendees for the event for additional help understanding why these problems exist in our communities. We are looking at the top three priorities.


We will share this information with our elected officials and the groups working on these efforts.

285	Improved Education Outcomes for Children of Color
285	Increased Affordable Housing Options
162	Increased Employment Opportunities for People of Color
157	Improved Health Outcomes for People of Color
146	Decreased Criminal Justice Involvement for People of Color
140	Increased Opportunities for Youth Voice(s)
138	Increased Community Unity
119	Increased Decision-Making Opportunities for People of Color
108	Increased Influence on Budget/Resource Allocations
82	Increased Community Engagement for People of Color
82	Increased Local Government Accountability to Communities of Color

### **Executive Summary**

- During this event, the One Orange team was able to collect over 180 responses regarding Education, Housing, and Employment outcomes in Orange County, North Carolina.
- Education received the most responses (73), followed by Housing (58), and Employment (51).
- Next Steps: Share information with internal and external stakeholders.
  - Chapel Hill-Carrboro City Schools presentation on OneOrange and ToyChest Data 02/02/2023

## Feedback from the Community: Education



#### High

- •Infrastructure 35.5%
- •More Support 18.2%

#### Moderately


- •Home Life 13.6%
- •Staff 12.7%
- •Curriculum 10.9%

#### Slightly

- •Policy 6.4%
- Disability 1.8%
- •Other 0.9%

<sup>\*</sup>Percentages based on the proportion of responses

# Feedback from the Community: Housing



#### High

- •Options/Opportunity 25.3%
- Expensive 25.3%

#### Moderately


- •Policy 20.9 %
- Discrimination/Racism 16.5%

#### Slightly

- Education 5.5%
- •Infrastructure 5.5%
- •Language 1.1%

<sup>\*</sup>Percentages based on the proportion of responses

## Feedback from the Community: Employment



#### High

- •Opportunities/Access 25.8%
- Discrimination/Racism 15.7%

#### Moderately

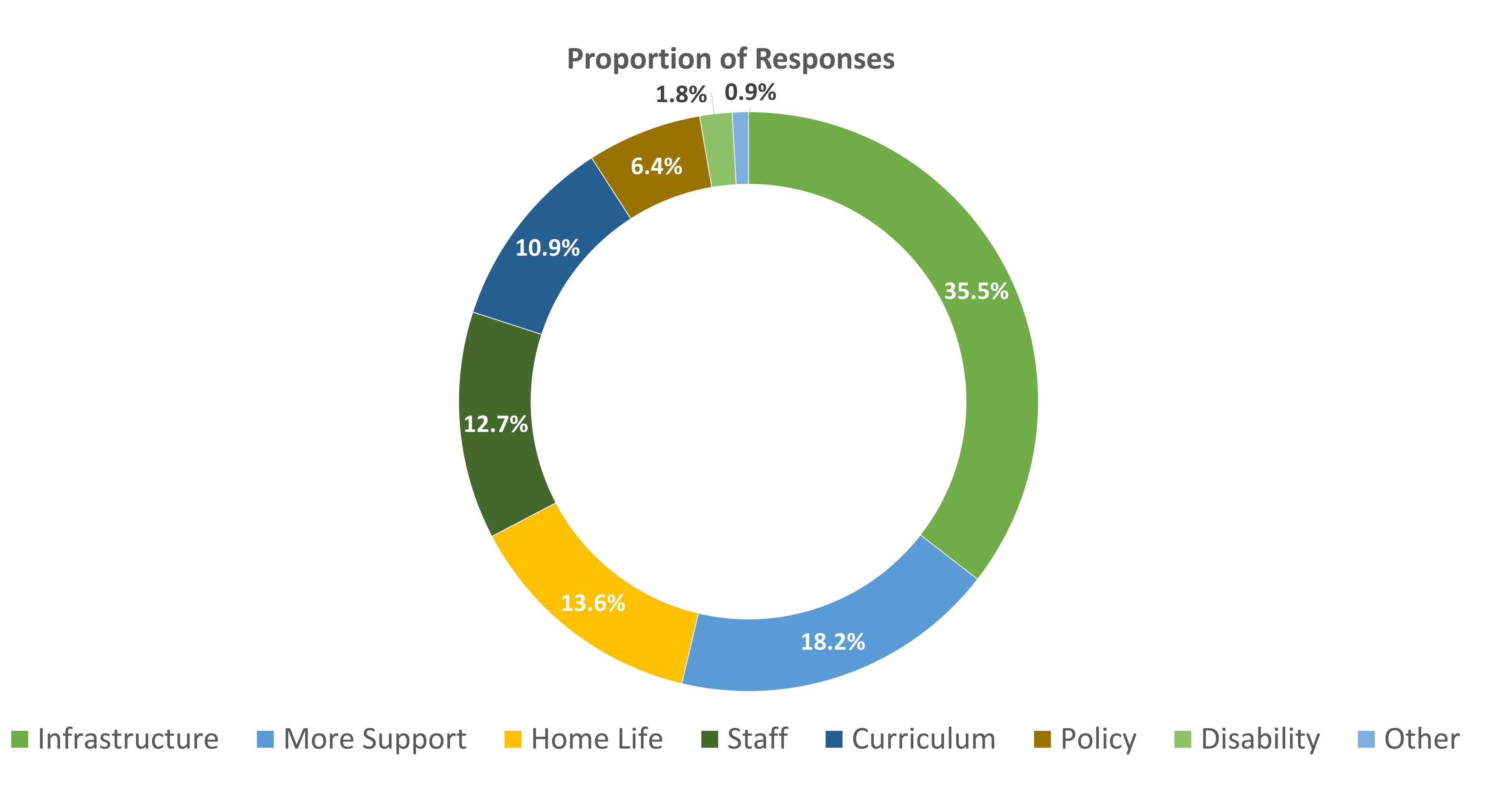
- •Policy 11.2%
- Livable Wage 9%
- Experience 7.9%
- •Infrastructure 7.9%

#### Slightly

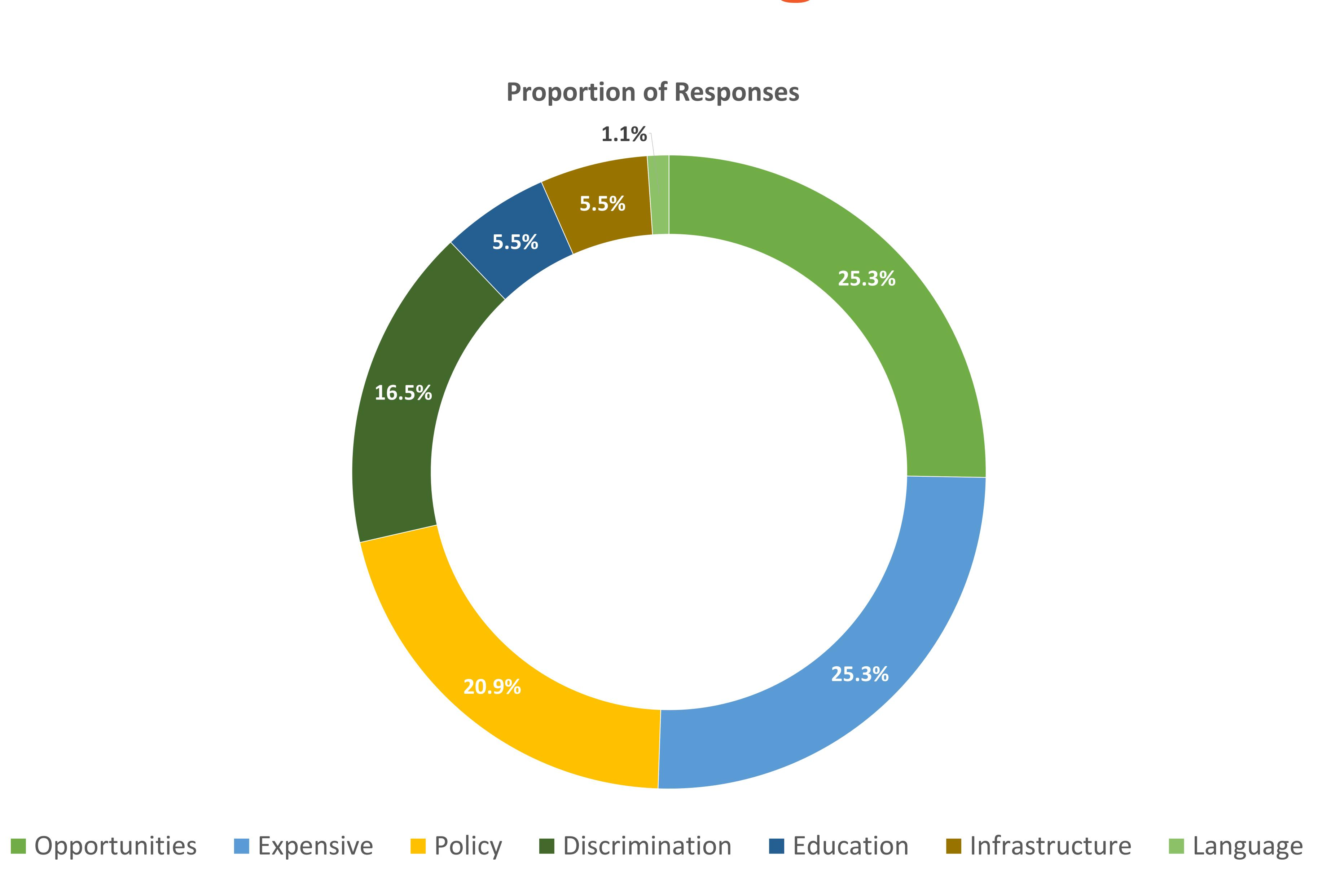
- Exploitation 5.6%
- Education 5.6%
- •Other 4.5%
- •Language 3.4%
- Working Conditions 3.4%

<sup>\*</sup>Percentages based on the proportion of responses

### Education



## HOUSING



## Employment

#### Proportion of Responses

Opportunities

Education

