Franklin St. Designs - Today and in the Future

(Microsoft Forms Survey Launched 9/27/2022; Results captured 10/7/2022)

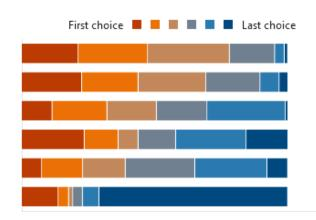
We want to know what you think about the current and future of Franklin St. Please complete the brief survey below. All answers will remain anonymous. If you have not viewed the presentation on Franklin St. designs, please do that before completing the survey. You can find it here: https://prezi.com/i/fxcgigdaox4g/franklin-st-transfer-decision-matrix

After viewing the presentation on Franklin St. design options (https://prezi.com/i/fxcgigdaox4q/franklin-st-transfer-decision-matrix), please drag and drop the options so your favorite is on top and your least favorite on the bottom and other options are ranked in between.

More Details

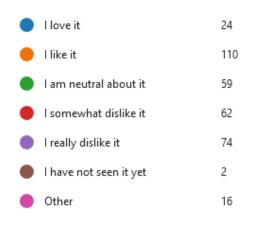
Rank Options

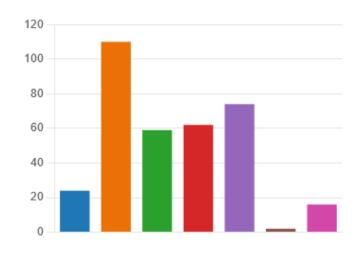
- Bike lanes & innovative pedestri...
- 2 Bike lane & parklets (transfer ma...
- 3 Keep bike lanes & add certain bi...
- 4 Reconstruct Franklin St. (transfer...
- 5 On-street multi-use path (transf...
- 6 Go back to pre-Covid design of ...



2. Do you like the current Franklin St. design (bike lanes, two lanes of traffic, onstreet parking)?

More Details

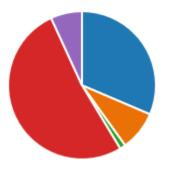




3. Please choose all the ways you interact with Franklin St.

More Details

- I live in or very near to Downtown 174
- I own or work at a business on F... 48
- I own a building on Franklin St.
- I walk, bike, or drive through Do... 287
- Other 38



4. Please choose all the ways you travel on Franklin St. normally.

More Details

- I bike on Franklin St.
 99
- I walk on Franklin St. 290
- I drive on Franklin St. 305
- I take the bus on or through Fra... 93.
- Other 9



5. How often do you walk, bike, or drive on Franklin St?

More Details

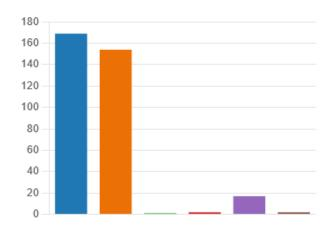
- Every day 87
- Most days 72
- One or a few days per week
 125
- Once or twice a month
 47
- A few times a year 16



6. What is your gender?

More Details

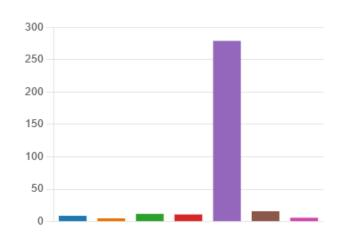
•	Woman	169
•	Man	154
•	Transgender	1
•	Non-binary	2
•	Prefer not to say	17
	Other	2



7. How would you describe your ethnicity?

More Details

•	African American	9
	American Indian or Alaskan Nati	5
	Asian or Pacific Islander	12
•	Hispanic	11
	White	279
•	Other	16
•	Unknown	6



8. How old are you?

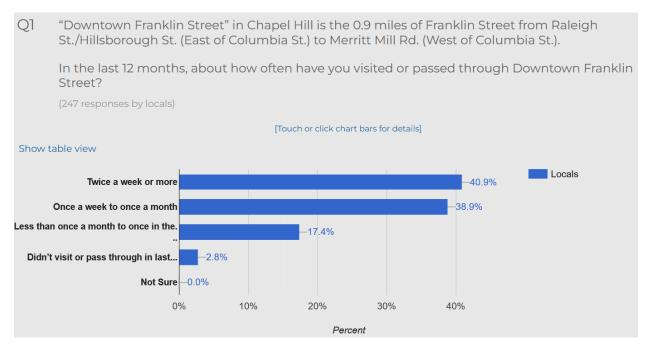
More Details

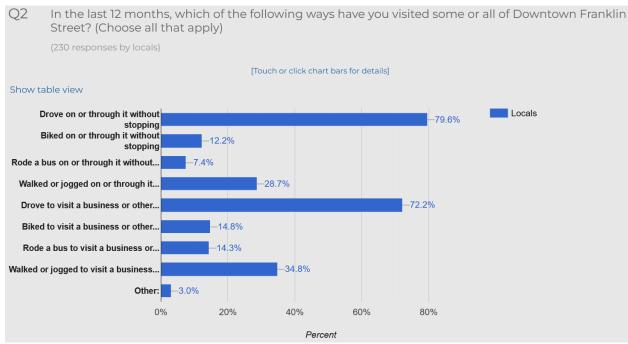
	17 years old or under	1
•	18-24 years old	29
•	25-34 years old	52
•	35-54 years old	144
	55 years old or older	114

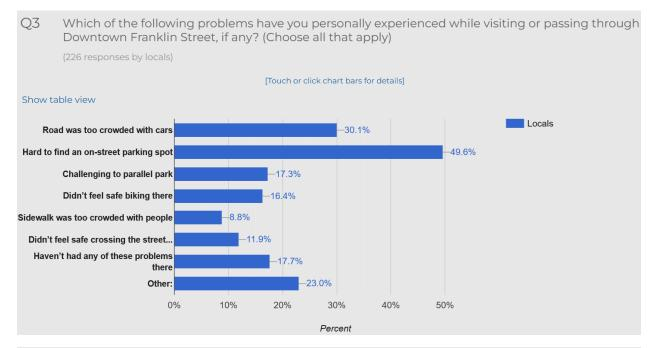


Franklin St. Designs

(FlashVote Launched 10/5/2022; Results captured 10/7/2022)







Q4 Which of the following changes, if any, do you think would improve Downtown Franklin Street the most? (You can choose up to FOUR, if any)

(228 responses by locals)

[Touch or click chart bars for details]

Hide table view

Options	Locals (228)
Make it faster/easier for cars to drive through it	18.4% (42)
Make it safer/easier for bicycles to drive through it	39.5% (90)
Convert some sidewalk space into more parking spaces	7.5% (17)
Convert some parking spaces into more sidewalk space	32.9% (75)
Make the whole road 1 car lane each way like the West end of Downtown Franklin	38.2% (87)
Make the whole road 2 car lanes each way like the East end of Downtown Franklin	15.8% (36)
Add more outdoor art to the area	33.3% (76)
Other:	35.1% (80)

