# 5 Year Budget Strategy Discussion















## Long-Term Budget Planning

- Development of 5 Year Budget Strategy to:
  - Build connections between strategic work plans and budget program expansions
  - Strengthen department operating budgets to meet operational needs
  - Promote environmental resiliency
  - Restore pay-go capital and vehicle replacement programs
  - Expand building maintenance and street paving programs
  - Sustain enterprise funds

# Long-Term Budget Planning

- This is an effort to better understand our long-term needs as an organization
- There will be large numbers in this document however we do not expect all these initiatives to be funded in the next five years
- The Manager's Office and Business Management have not thoroughly vetted all of the requests
- Some may never be funded
- Beginning of a long conversation about our priorities
- We will suggest a path forward for consideration by Council

# 5-year Budget Strategy Development

- Identified 7 Theme Areas:
  - 1. Environmental Sustainability
  - 2. Capital
  - 3. Human Services
  - 4. Human Capital
  - 5. Transportation
  - 6. Operational Sustainability
  - 7. Economic & Financial Sustainability



 Each theme area began with a champion/co-champion who then built a team of subject matter experts to perform data gathering and analysis of all topic areas.

## Theme Area #1: Environmental Sustainability

The Environmental Sustainability theme captures a range of investments that will strengthen operational and community sustainability.

Champion: John Richardson

Co-Champion: Rae Buckley







#### Projected 5-Year Budget Gap: \$20.5M

- Vence Harris (Fire)
- Meeghan Rosen (Library)
- Chris Roberts (Public Works)
- Sue Burke (Public Works)
- Laura Selmer (Manager's Office)

- Kevin Robinson (Parks & Rec)
- Mark Agosto (Public Works)
- Kelly Drayton (Fire)
- Sammy Bauer (Public Works)



#### 1. Buildings & Energy (\$1.3M)



Town Buildings \$128k



Community Renewables \$329k



Community Energy Programs \$874k

Focus: Keep Greening Facilities + Community Energy

#### 2. Transportation & Land Use (\$1.7M)



Mobility Plan Wayfinding \$93k



Fleet Electrification \$1.5M



Public EV Charging \$75k

Focus: Wayfinding + Vehicle Electrification

3. Water, Wastewater & Natural Resources (\$2.3M)



Stormwater Maintenance \$424k



Water Quality Improvements \$1.85M

Focus: Infrastructure Maintenance + Water Quality

#### 4. Resiliency (\$15.2M)



Tree Planting & Land Acquisition \$3.97M



Climate Action Programs \$944k



Coal Ash Remediation \$10.25M

Focus: Natural Areas, Outreach + Protection

## Theme Area #2: Capital

The Capital theme is focused on the parts of the town budget dealing with the acquisition or maintenance of capital assets such as land, buildings, equipment and major software procurement.

Champion: Scott Clark

Co-champion: Ross Tompkins

- Richard Terrell, Andre Miller, Yesenia
   Mayhew & Mack Howell (Public Works)
- Phillip Fleischmann & Marcia Purvis (Parks & Recreation)
- CIP Team




#### Capital – Topic Areas





- 1. Infrastructure Maintenance
- 2. Facilities Maintenance
- 3. Vehicle Replacement
- 4. Streetscape Improvements
- 5. Security and Safety Improvement
- 6. Facilities Expansion/Renovation
- 7. Fire Facilities

#### Capital – Topic Areas





- 8. Historic Town Hall
- 9. Solid Waste Options
- 10. Parks Projects
- 11. Fire Apparatus
- 12. Technology
- 13. ADA Transition Plan

#### Projected 5-year CIP plan = \$94 million

(How projects fall within 15-year CIP plan may vary as we determine available funding/borrowing capacity)





#### Capital – Key Takeaways







The report summary reflects the \$94.2m funding needed to:

- Eliminate backlogs of deferred capital purchases and substantial maintenance
- Anticipated capital purchases and substantial maintenance.
- It will require more than 5 years and mostly managed through the CIP.











#### Theme Area #3: Human Services

The Human Services Theme Area is focused on programs, services, and initiatives that support the residents of our community with a goal of achieving economic and social well-being and opportunities for all residents to thrive

Champion: Loryn Clark

Co-Champion: Rae Buckley

- Faith Brodie (Public Housing)
- Nate Broman-Fulks (Affordable Housing and Community Connections)
- Nikiya Cherry (Parks and Recreation)
- Lisa Edwards (Public Housing)
- Jackie Thompson (Affordable Housing and Community)
- Sarah Viñas (Affordable Housing and Community Connections)





## Human Services – Topic Areas

- 1. COVID Impacts
- 2. Affordable Housing
- 3. Human Services Program
- 4. Building Integrated Communities
- 5. Language Access Plan
- 6. Equitable Engagement
- 7. Recreation and Leisure








## Human Services – Funding Needs







Affordable Housing

Human Services / Community Engagement

Recreation & Leisure

\$14.6 million

\$913K

\$316K

Projected 5-Year Budget Gap: \$15.8M

# Human Services – Key Takeaways

- Focused on initiatives and programs identified by the Council as priorities
- Partnerships are crucial
- Prioritized funding for COVID relief
- Demand expected to continue increasing for human services funding, especially post COVID
- Develop plans to more fully resource Community Connections efforts – racial equity, language access, equitable engagement
- Focus on serving residents not typically served
- Additional resources needed to meet the demand for summer camps





### Theme Area #4: Human Capital

Collectively, our 700+ employees have deep knowledge, valuable skills, and diverse abilities – and a true passion for serving people, working together, and helping our community thrive.

Champion: Susan Brown

Co-Champion: Cliff Turner

- Shenekia Weeks (Manager's Office)
- Anita Badrock (Ombuds)
- Clayton Hainline (Business Management)



## Human Capital – Overview

- Residents of Chapel Hill expect and enjoy excellent services from the Town of Chapel Hill.
- Those core services are provided by our excellent employees, on the front lines and behind the scenes, who are our most valuable and valued asset.
- Our employees also carry out Council's strategic goals, including many of the ones
  outlined in other areas of this plan.
- We need to make significant adjustments to our pay plan and our staffing levels in order to achieve Council and respond to community interests,

### Human Capital – Topic Areas

**COVID**- From The Great Resignation to remote work options to mental health crises, COVID will affect our people and our personnel budgets for the next five years.

**Competitive Labor Market** - The Triangle job market was already competitive, and now its even more so. We are struggling to hire top talent and losing well-trained employees to other local governments.

**Class & Comp** – The results of our study will have a significant impact on this theme area and will most likely result in a 5%-15% increase to the personnel budget.







# Human Capital – Key Takeaways

#### Continuing the Status Quo = \$1.7 million annually/\$8.5 over five years

If we don't make any changes to our staffing level or our compensation plan, our personnel costs will still increase annually.

#### Implementing Classification & Compensation = \$3.1 million over five years

If we want to recruit and retain excellent employees, we will need an updated Class & Comp Plan for an increasingly competitive regional market.

#### Creating the Workforce We Need = \$7 million over five years

In order to respond to a growing community needs and advance Council goals, we will need to increase our staffing levels by an estimated 85 positions.

## Theme Area #5: Transportation

The Transportation theme addresses connected mobility systems that provide residents and visitors convenient choices to safely move around our community, support regional connectivity and environmental stewardship.

Champion: Brian Litchfield

Co-Champion: Loryn Clark

- Bergen Watterson (Planning)
- Donnie Rhoads (Police)
- Marcia Purvis (Parks and Recreation)
- Nick Pittman (Transit)



### Transportation – Overview

- Builds on Council's strategic goal of "Connected Community to create a highly connected community where bicycling, walking and transit are convenient, everyday choices for neighborhoods, businesses and public spaces."
- Identifies current, planned and proposed projects (including maintenance of existing assets) that will improve, expand and help better integrate our multimodal networks, consistent with the following adopted plans and policies:
  - Mobility and Connectivity Plan
  - Orange County Transit Plan
  - Greenways Master Plan
  - Traffic Calming Policy
  - Short Range Transit Plan
  - Vision Zero Resolution



# Transportation – Topic Areas

- 1. Bicycle-Pedestrian: safe and convenient facilities for bicycling and walking
- 2. Bus Rapid Transit (BRT): development and implementation of North South BRT
- 3. Greenways: continued development of our greenway system
- 4. Pedestrian Traffic Signals: new signals to improve pedestrian safety
- 5. Traffic Calming: installation of calming devices on residential streets
- 6. Transit Infrastructure: bus stops, real-time system, park and rides and Transit Facility
- 7. Transit Operations and Capital: investments to maintain and expand the system in coordination with our funding partners.







## Transportation – Key Takeaways

- Significant planning efforts have identified community priorities, however lack of dedicated funding and/or new funding limits Town's ability to move forward on key transportation projects. Orange County Transit Plan can assist with some needs, however, is not adequate to meet unfunded Transit needs.
- Identified priorities will increase access and connectivity and support walking, bicycling and transit, while reducing greenhouse gas emissions and assisting with land use and sustainability goals.
- Funding for maintenance of existing investments is critical.

#### Estimated 5-Year Budget Gap:

- \$122,864,817 without NSBRT (transportation projects are typically funded with outside sources (federal & state \$) which is not accounted for in this total)
- \$263,064,817 with NSBRT (NSBRT assumes around \$150M in Federal and State \$)

# Theme Area #6: Operational Sustainability

Operational Sustainability theme is evaluating the resources needed to carry out day-to-day operations. By day-to-day operations, we mean our core services.

Champion: Chris Blue

Co-Champion: Ross Tompkins

- Chelsea Laws (Bldg. & Dev. Services)
- Tanner Thompson (Parks & Recreation)
- Yesenia Mayhew (Public Works)
- Brian Murphy (Business Management)
- Brittany Johnson (Police)



## Operational Sustainability – Topic Areas

Starting point was FY 2022 unfunded budget requests. Topics that came out of that review process:

- 1. Organizational Effectiveness
  - Town has postponed investment in new tools that could improve efficiency and ease staff workload
- 2. Maintain Service Levels
  - Town has reduced regular and preventive maintenance, equipment replacements, and other annual operational activities in a short-term effort to maintain core services

# Operational Sustainability – Key Takeaways

 Analysis revealed that little of our annual budget spending is "discretionary" after personnel and contractual obligations are met.

• The costs of contracted services, from software support to snow removal, generally increase over time.

- Changes to services are often ruled out due to the start-up costs associated with equipment or software purchases, despite the potential for long-term efficiencies and savings.
- Innovations of all types, to include those discussed in other theme areas, have been limited due to consistently constrained budgets.
- Estimated 5-Year Budget Gap = \$6.9 Million (accumulation of operational needs)

### Team Area #7: Economic & Financial Sustainability

The Economic & Financial Sustainability theme is reviewing general trends in revenues and opportunities to increase the Town's financial sustainability.

Champion: Mary Jane Nirdlinger


Co-Champion: Dwight Bassett

- Phil Fleischmann (Parks & Recreation)
- Laura Selmer (Economic Development)
- Tommy Gregory (Fire)
- Chelsea Laws (Bldg. & Dev. Services)
- Colleen Willger (Planning)
- Judy Johnson (Planning)



### Economic & Financial Sustainability – Topic Areas

- 1. Property Tax
- 2. Sales Tax
- 3. Economic Development Incentives
- 4. Permit and Use Fees



### Economic & Financial Sustainability – Key Takeaways

#### Context:


- From FY00 (56.3) to FY22 (51.4)
   our tax rate has experienced less
   growth than our comparison
   communities in North Carolina.
- Our sales tax revenues have grown on average just over 5% per year. FY21 was an exceptional year of growth (15.7%) during the pandemic.
- Our economic development incentive payments began in FY20 to Carraway Village and Wegman's.



### Economic & Financial Sustainability – Key Takeaways

#### Review our fees philosophy:

- When do we waive fees and how much?
- Should we recover a higher percentage of our costs for some programs?
- Try new approaches (performance pricing)?
- Should "free" services have a cost (credit cards, code enforcement, fire and building reinspection fees)?
- Should we lift the cap or adjust development fees?



### **Next Steps**

- This presentation represents the 1st phase of the 5-year budget strategy
- Impact of FY 2021 excess fund balance allocation
- Impact of American Rescue Plan Act (ARPA) funding on projects proposed in document
- Presentation of Classification & Compensation study results
- Integration of 5-year budget strategy in FY 2022-23 budget development process
- Return at Council Retreat to continue discussion

Additional Council
Priorities or questions
regarding the Five-Year
Budget Strategy?